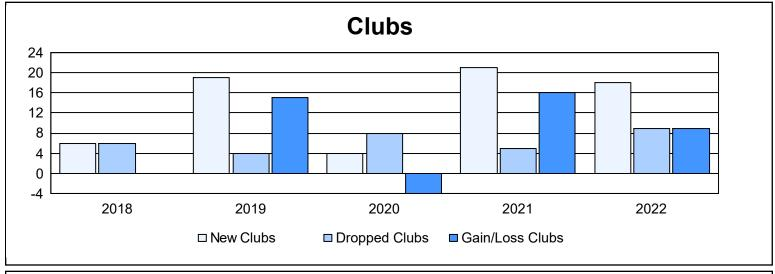
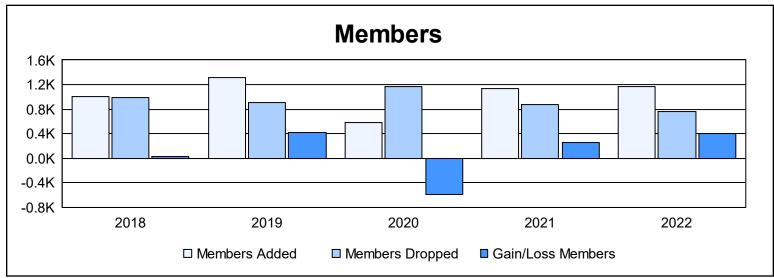
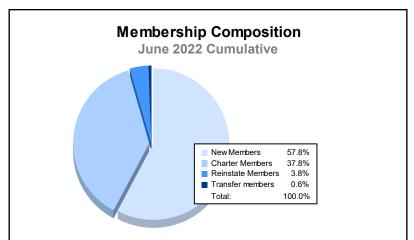
District 318 D

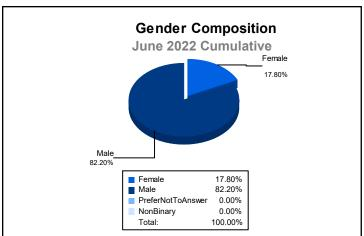
As of June 2022 Cumulative

Year	New Clubs	Dropped Clubs	Gain/ Loss Clubs	New Members	Charter Members	Reinstate Members	Transfer Members	Total Member Added	Total Members Dropped	Gain/ Loss Members
2017-2018	6	6	0	697	231	74	7	1,009	985	24
2018-2019	19	4	15	699	527	85	4	1,315	902	413
2019-2020	4	8	-4	338	168	63	8	577	1,163	-586
2020-2021	21	5	16	579	506	48	7	1,140	880	260
2021-2022	18	9	9	674	441	44	7	1,166	762	404
Average	14	6	7	597	375	63	7	1,041	938	103









MBR0065 Page 2 of 2 8/10/2022 3:05:00PM